

Gateway Reporting a Reasonable Accommodation How-To Guide

For Georgia Pathways to Coverage™ (Pathways) Members





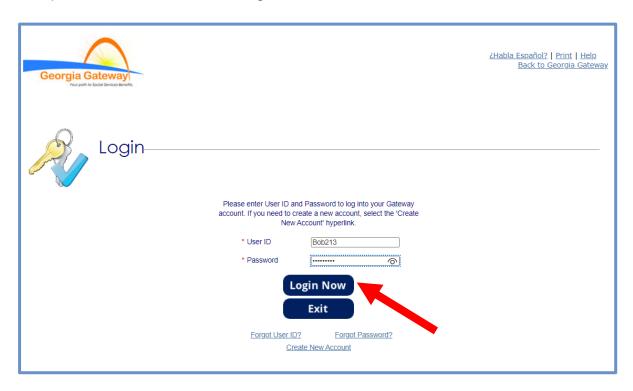
Pathways members should report a Reasonable Accommodation once they have an agreement from their employer or organization explaining that due to the Pathways member's disability, they are unable to complete 80 hours of qualifying activities per month.

Members must request accommodations directly from their employer/organization or through the Georgia Vocational Rehabilitation Agency (GVRA).

For more information on requesting a Reasonable Accommodation, please call the customer contact center at 1-877-423-4746.



1a. Complete both fields and click "Login Now."

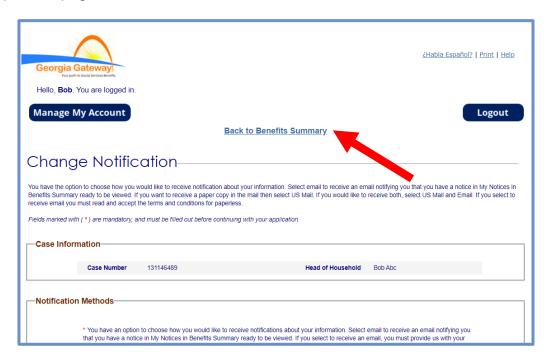


1b. Read Confidentiality Agreement and click "I Accept."

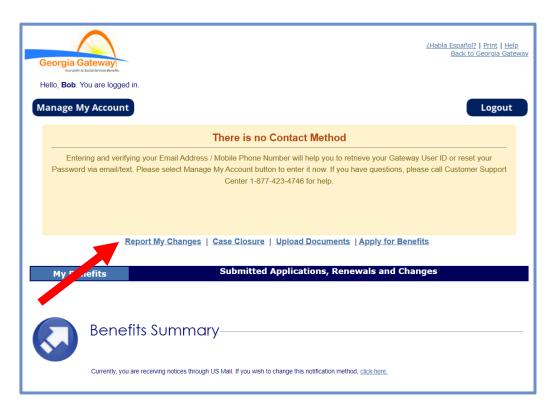




2a. If the Change Notification screen appears, please click "Back to Benefits Summary" at the top of the page.



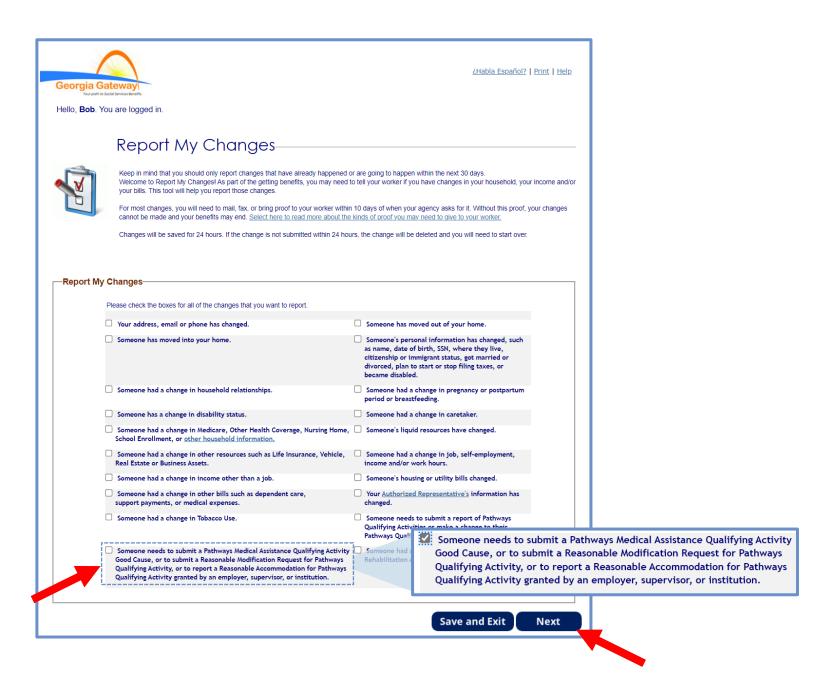
2b. Select "Report My Changes" in the header to report a Reasonable Accommodation.





3a. Select "Someone needs to submit a Pathways Medical Assistance Qualifying Activity Good Cause, or to submit a Reasonable Modification Request for Pathways Qualifying Activity, or to report a Reasonable Accommodation for Pathways Qualifying Activity granted by an employer, supervisor, or institution".

3b. Then, click "Next."



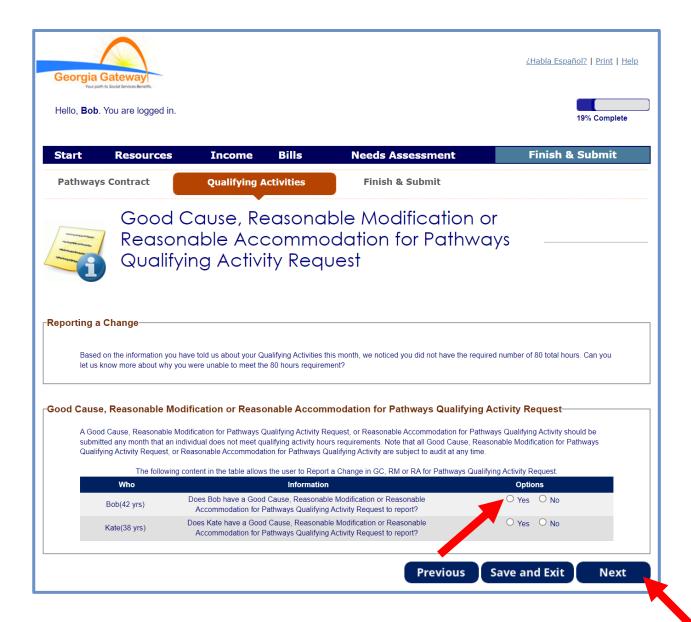
The order of options may vary based on your individual case. Please read the text carefully before making a selection.



4a. Select "Yes" for all the members for whom you are reporting a Reasonable Accommodation.

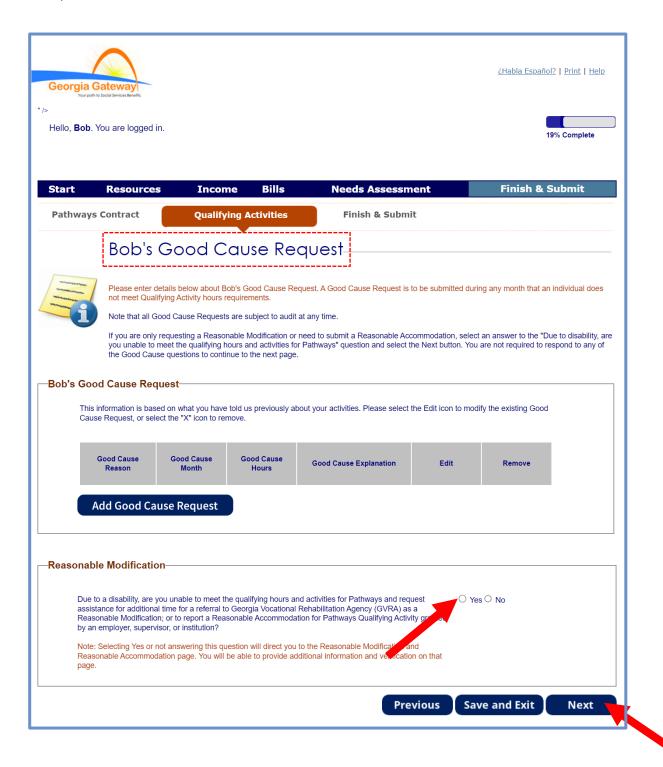
4b. Then, click "Next."

If you select more than one member, you will be directed to report a Reasonable Accommodation for each member in the order they are presented on this screen. Once you submit the first member's report, you will be directed to submit for the next member.



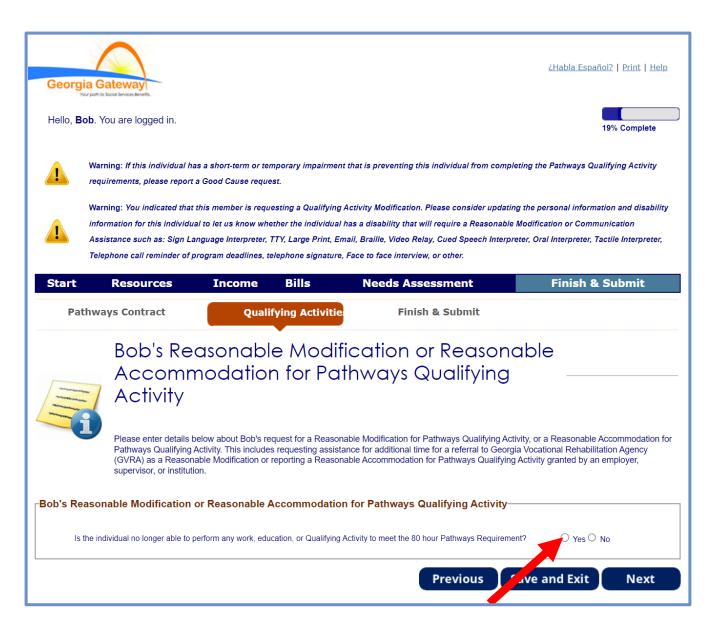


- 5a. If you are reporting a Reasonable Accommodation for multiple people, review the name at the top of the screen to make sure you submit each report for the correct person.
- 5b. Select "Yes" in the Reasonable Modification box.
- 5c. Then, click "Next."





6a. Select "Yes" in the Reasonable Modification or Reasonable Accommodation box.

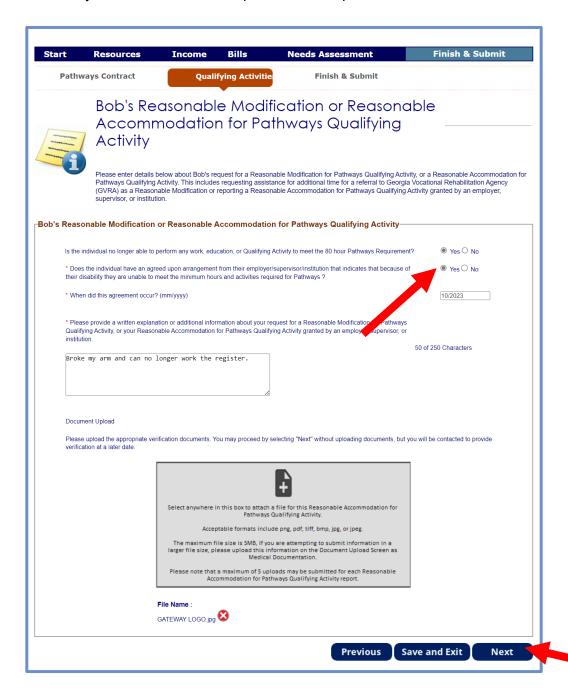




Reporting a Reasonable Accommodation: Step 6 continued

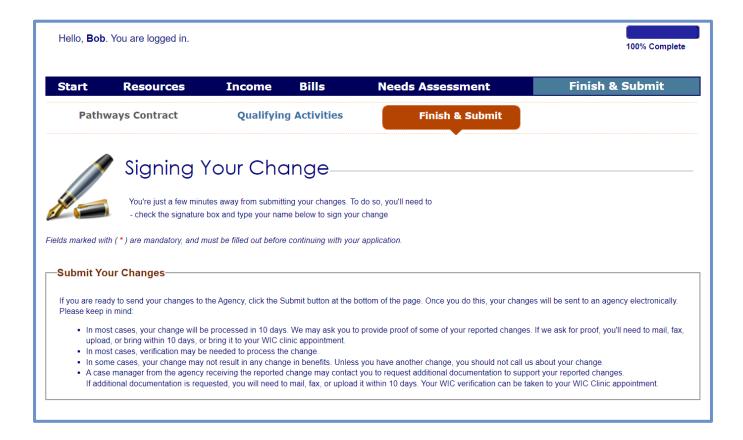
- 6b. Select "Yes" for the second question in the Reasonable Modification or Reasonable Accommodation box.
- 6c. When you select "Yes," several additional guestions will appear. Complete all required fields.
- 6d. Click anywhere in the gray box to start the process for uploading supporting documentation. Accepted file types include png, pdf, tiff, bmp, jpg, or jpeg.
- 6e. Then, click "Next."

If you selected more than one person for whom to report a Reasonable Accommodation in step 4, once you click "Next" you will be directed to repeat this same process.





7a. Read through the Signing Your Change page.





Reporting a Reasonable Accommodation: Step 7 continued

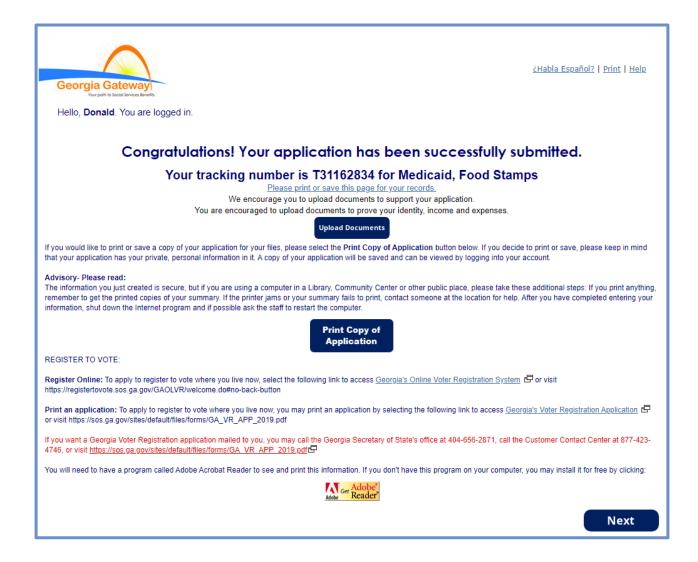
- 7b. If you would like to register to vote, follow the instructions in the Voter Registration box.
- 7c. Check the box in the Electronic Signature box and complete all fields.
- 7d. Then, choose one of the three "Submit" buttons.
 - Submit and apply to register to vote where you live now.
 - Submit and do not apply to register to vote where you live now.
 - Submit and do not answer the voter registration question.

Voter Registration—			
If you are not registered to vote where you live now, would you like to apply to register to vote here today?			
Applying to register or declining to register to vote will not affect the amount of assistance that you will be provided by this agency.			
If you would like help in filling out the voter registration application form, we will help you. The decision whether to seek or accept help is yours. You may fill out the application form in private. For help in filling out the voter registration application form, you may call the Georgia Secretary of State's office at 404-656-2871.			
If you believe that someone has interfered with your right to register or to decline to register to vote, your right to privacy in deciding whether to register or in applying to register to vote, or your right to choose your own political party or other political preference, you may file a complaint with the Secretary of State at: 2 Martin Luther King Jr. Drive, Suite 802, West Tower, Atlanta, GA 30334 or by calling 404-656-2871.			
IF YOU DO NOT CHECK EITHER BOX, YOU WILL BE CONSIDERED TO HAVE DECIDED NOT TO REGISTER TO VOTE AT THIS TIME.			
TO SUBMIT YOUR APPLICATION FOR BENEFITS, SELECT ONE OF THE THREE "SUBMIT" BUTTONS BELOW. NONE OF THE THREE "SUBMIT" BUTTONS BELOW WILL REGISTER YOU TO VOTE. IF YOU WANT TO APPLY TO REGISTER TO VOTE, ADDITIONAL STEPS ARE NEEDED TO COMPLETE THE VOTER REGISTRATION PROCESS. VOTER REGISTRATION INFORMATION IS PROVIDED BELOW.			
REGISTER TO VOTE:			
Register Online: To apply to register to vote where you live now using Georgia's Online Voter Registration System, visit https://registertovote.sos.ga.gov/GAOLVR/welcome.do#no-back-button			
Print an application: To apply to register to vote where you live now, you may print an application on Georgia's Secretary of State's website at https://sos.ga.gov/sites/default/files/forms/GA_VR_APP_2019.pdf			
If you want a Georgia Voter Registration application mailed to you, check the box to the right.			
I certify that the information that has been reported with the request for change is true and correct to the best of my knowledge. If I give false information, withhold information, fail to report changes promptly, or obtain assistance for which I am not eligible, I may be breaking the law and could be prosecuted for perjury, larceny, and/or fraud.If I completed or assisted in completing this change form and aided and abetted the applicant to obtain assistance for which he/she is not eligible, I may be breaking the law and could be prosecuted.			
I agree to submit this change by electronic means. By signing this change electronically, I understand that an electronic signature has the same legal effect and can be enforced in the same ways as a written signature.			
The Georgia Department of Human Services of birth, etc., during your application for benefi accordance with DHS policies, procedures, ar	ts. By submitting any personal informatio	n to us, you agree that we may collect, use, a	elephone numbers, email addresses, and dates and disclose any such personal information in
By checking this box and typing my name below, I am electronically signing my change.			
* First Name: * Last Name: Suffix: Select option to choose ✓		ption to choose 🗸	
TO SUBMIT YOUR APPLICATION FOR BENEFITS, SELECT ONE OF THE THREE "SUBMIT" BUTTONS BELOW, NONE OF THE THREE "SUBMIT" BUTTONS BELOW WILL REGISTER YOU TO VOTE. IF YOU WANT TO APPLY TO REGISTER TO VOTE, ADDITIONAL STEPS ARE NEEDED TO COMPLETE THE VOTER REGISTRATION PROCESS.			
	SUBMIT	SUBMIT	SUBMIT
	S, I WANT TO APPLY TO REGISTER D VOTE WHERE I LIVE NOW (Voter registration information will be provided on the next page)	NO, I DO NOT WANT TO APPLY TO REGISTER TO VOTE WHERE I LIVE NOW	I DO NOT WANT TO ANSWER THE VOTER REGISTRATION QUESTION (Voter registration information will be provided on the next page)



Final Submission

Once you have provided your signature, you will receive a tracking number that you can reference if you need to inquire about your Reasonable Accommodation submission.





Final Submission

You will also receive a self-service pdf that confirms your Reasonable Accommodation submission.



"**Keep in mind that you do not need to mail this printout to your local agency.**"

"Thank you for using Gateway to apply for benefits!"

Donald Dukes your application has been submitted to Online Services on October 24, 2023 at 08:39 PM.

If you submit your application after regular business hours or on a weekend or holiday, your filing date is the next business day October 25, 2023.

We will review your application and contact you if we need additional information.

If you need to make changes to your TANF, Food Stamps, or Medical Assistance application, please contact on-line services at 1-877-423-4746.

In your application, you have asked for these benefits:

Medical Assistance, Food Stamps (SNAP) – T31162834

Be sure to write the number(s) down or print this page for your records.

As a next step, your worker may ask for proof of some of the things you told us in your application. This checklist will help you gather these items. If you can not find something, your worker may be able to help you get the proof you need.

Keep in mind that this list is based only on what you told us today. There may be other items that your worker will ask you to provide.

Proof of Identity

Proof of who you are, like a driver's license, ID card.

Proof of Residence

Current Georgia issued Driver License/ID Card, current lease, current mortgage statement, statement from landlord or person with whom you reside, utility bill (gas, electric, telephone)

Social Security Number

Social Security Numbers for everyone you want to receive benefits. Immigrants may potentially be eligible for benefits without a social security number. Social Security Number is not required for WIC.

Proof of Citizenship or Immigration Status (Only for those seeking benefits)

Proof of citizenship such as a birth certificate, U.S. passport, hospital record. Proof of immigration status such as resident immigration card, passport, visa, 1-94, I-181, or other Department of Homeland Security (DHS) documentation. Additional examples of Proof of Citizenship for Medical applicants can be found in Form 218. Proof of Citizenship/Immigration Status is not required for WIC.

Georgia Gateway

Rev (09/23)

https://gateway.ga.gov/access/